

Fund Factsheet as at 31 December 2024



FUND DETAILS

Type of Fund/Category

Income / (Malaysia Bond)

Launch Date

23 April 2007

Launch Price

RM0.5000

Benchmark

Maybank's 6-month fixed deposit rate

Fund Size (RM)

RM179.97 million

Units in Circulation

279.22 million

Management Fee

Up to 1.00% p.a. of NAV

Trustee Fee

Up to 0.08% p.a. of NAV

Entry Charge

Up to 3% of the amount invested

Exit Fee

Nil

Switching Fee

Nil

Min Initial Investment

RM10,000 or such other limit as decided by the Manager.

Min Additional Investment

RM1,000 or such other limit as decided by the Manager.

Portfolio Modified Duration

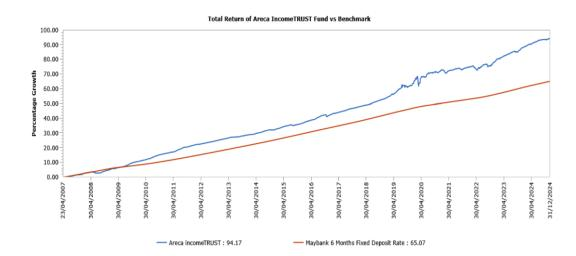
2.37 years

FUND OBJECTIVE

To provide investors with short to medium term capital preservation and a regular income. The Fund will invest primarily (with at least two third of its assets) in Fixed Income Securities and Money Market Instruments predominantly with a minimum credit rating of 'A3' by RAM or such equivalent rating by other rating agencies.



FUND'S PERFORMANCE COMPARED TO BENCHMARK



CUMULATIVE PERFORMANCE (%) Since YTD Return 1mth 3mth 6mth 1yr 3yr 5yr 10yr Launch 3.38 0.31 0.34 1.15 3.38 11.29 19.35 46.62 94.17 A*i*TF 2.68 0.22 0.66 1.31 2.68 8.07 65.07 12.42 31.61 **Benchmark**

YEARLY PERFORMANCE (%)										
Return	2023	2022	2021	2020	2019	2018	2017	2016	2015	2014
AiTF	5.32	2.21	1.54	5.61	6.10	3.91	3.71	4.01	3.28	2.91
Benchmark	2.98	2.21	1.81	2.18	3.16	3.31	3.07	3.19	3.27	3.17

ANNUALISED PERFORMANCE (%)						
Return	1 Year	3 Years	5 Years	10 Years	Since Launch	
A <i>i</i> TF	3.38	3.63	3.60	3.90	3.82	
Benchmark	2.68	2.62	2.37	2.78	2.87	

Source: Lipper. Past performance is not indicative of future performance. Investment involves risks and investor should conduct their own assessment before investing and seek professional advice, where necessary.

Based on the Fund's portfolio returns as at 30 November 2024, the Volatility Factor (VF) for this Fund is 1.4 and is classified as "Very Low" (source: Lipper). "Very Low" includes funds with VF that are above 0 but not more than 5.095. The VF means there is a possibility for the Fund in generating an upside return or downside return around this VF. The Volatility Class (VC) is assigned by Lipper based on quintile ranks of VF for qualified funds. VF is subject to monthly revision and VC will be revised every six months. The Fund's portfolio may have changed since this date and there is no guarantee that the Fund will continue to have the same VF or VC in the future. Presently, only funds launched in the market for at least 36 months will display their VF and VC.

This document is prepared for information purposes only and is not intended to be an offer or invitation to subscribe or purchase of securities. The information contained herein has been obtained from sources believed in good faith to be reliable; however, no guarantee is given in its accuracy or completeness. Past performances of the Fund is not an indicative of future performance. Prices can go down as well as up and you may not get back the amount you originally invested. A copy of the Master Prospectus dated 19 December 2022 has been registered with the Securities Commission Malaysia, who takes no responsibility for its contents. Investors are advised to read the Master Prospectus and Product Highlight Sheet are available at offices of Areca Capital Sdn Bhd or its authorised distributors and investors have the right to request for a copy of the Master Prospectus and Product Highlight Sheet. Investors should also consider the fees and charges involved. The Fund may not be suitable for all and if in doubt, investors should consult a professional adviser. Where a unit split/distribution is declared, investors are advised that following the issue of additional units/distribution, the NAV per unit will be reduced from pre-unit split NAV/cum-distribution NAV to post-unit split NAV/cam-distribution NAV; and where a unit split is declared, investors should be highlighted of the fact that the value of their investment in Malaysian ringgit will remain unchanged after the distribution of the additional units.

The Manager wishes to highlight the specific risks of the Fund are interest rate risk, credit / default risk, liquidity risk and issuer risk. These risks and other general risks are elaborated in the Master Prospectus.

This Fund Factsheet is prepared for information purposes only. It does not have regard to the specific investment objectives, financial situation and the particular needs of any specific person who may receive it. Past performance is not necessarily a guide to future performance. Returns may vary from year to year.



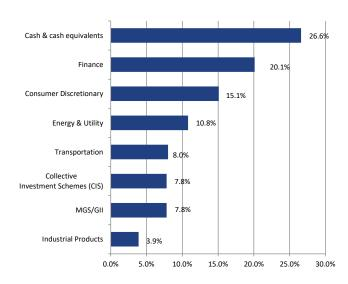
Fund Factsheet as at 31 December 2024

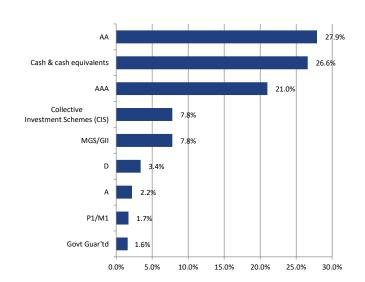


DISTRIBUTION HISTORY (YEARLY)				
Year	Net Distribution (sen per unit)	Unit Splits		
2015	0.50	2:100		
2016	2.13	-		
2017	1.00	-		
2019	2.00	-		

TOP 5 HOLDINGS (% OF NAV)	(%)
1) GII Murabahah	6.3
2) Genting Malaysia Berhad	3.9
3) BSN IMNT	3.9
4) Menara ABS Berhad	3.3
5) Petroleum Sarawak E&P Sdn Bhd	2.9

ASSET, SECTOR ALLOCATION & CREDIT RATING (% OF NAV)





FUND MANAGER'S REPORT

Malaysia's fixed income market demonstrated resilience despite rising U.S. Treasury yields. The benchmark government bonds closed mixed within a narrow range for the month as trading interest remained muted amid the year-end period. The 3Y Malaysian Government Securities (MGS) closed 2 basis points (bps) higher at 3.50% and the 10Y Malaysian Islamic Issuance inched 1 bp lower to close at 3.83% but other benchmarks lacked trading interest. Similarly in the ringgit corporate bond market, trading interest was also lacking.

On the outlook, yields are likely to rise early in the year as markets react to the upcoming US jobs report. This could further see outflows of bond portfolio funds. However, stable domestic indicators, including labour market data, industrial production, and retail sales, could temper the increase in yields if they meet or exceed anticipated. Looking ahead, Bank Negara Malaysia's stable outlook on the Overnight Policy Rate at 3.00% further bolsters confidence in Malaysian ringgit-denominated assets.

Based on the Fund's portfolio returns as at 30 November 2024, the Volatility Factor (VF) for this Fund is 1.4 and is classified as "Very Low" (source: Lipper). "Very Low" includes funds with VF that are above 0 but not more than 5.095. The VF means there is a possibility for the Fund in generating an upside return or downside return around this VF. The Volatility Class (VC) is assigned by Lipper based on quintile ranks of VF for qualified funds. VF is subject to monthly revision and VC will be revised every six months. The Fund's portfolio may have changed since this date and there is no guarantee that the Fund will continue to have the same VF or VC in the future. Presently, only funds launched in the market for at least 36 months will display their VF and VC.

This document is prepared for information purposes only and is not intended to be an offer or invitation to subscribe or purchase of securities. The information contained herein has been obtained from sources believed in good faith to be reliable; however, no guarantee is given in its accuracy or completeness. Past performances of the Fund is not an indicative of future performance. Prices can go down as well as up and you may not get back the amount you originally invested. A copy of the Master Prospectus dated 19 December 2022 has been registered with the Securities Commission Malaysia, who takes no responsibility for its contents. Investors are advised to read the Master Prospectus and Product Highlight Sheet are available at offices of Areca Capital Sdn Bhd or its authorised distributors and investors have the right to request for a copy of the Master Prospectus and Product Highlight Sheet. Investors should also consider the fees and charges involved. The Fund may not be suitable for all and if in doubt, investors should consult a professional adviser. Where a unit split/distribution is declared, investors are advised that following the issue of additional units/distribution, the NAV per unit will be reduced from pre-unit split NAV/cum-distribution NAV to post-unit split NAV/cx-distribution NAV; and where a unit split is declared, investors should be highlighted of the fact that the value of their investment in Malaysian ringgit will remain unchanged after the distribution of the additional units.

The Manager wishes to highlight the specific risks of the Fund are interest rate risk, credit / default risk, liquidity risk and issuer risk. These risks and other general risks are elaborated in the Master Prospectus.

This Fund Factsheet is prepared for information purposes only. It does not have regard to the specific investment objectives, financial situation and the particular needs of any specific person who may receive it. Past performance is not necessarily a guide to future performance. Returns may vary from year to year.